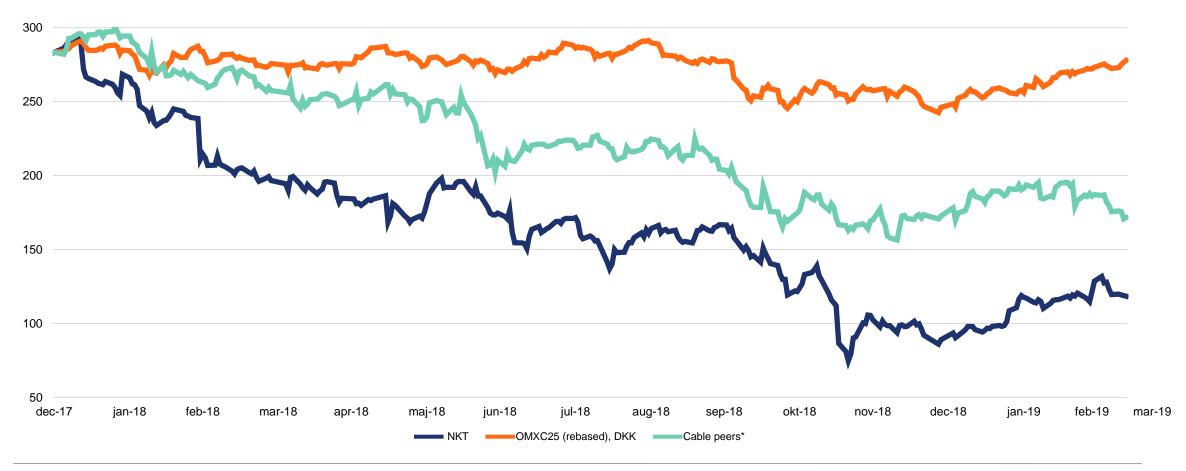




NKT share development



- ultimo December 2017 till mid-March 2019





Financial results for 2018 were not satisfactory





	Initially**	Adjusted in Aug. 2018	Adjusted in Nov. 2018	Realized
<u>NKT</u>				
Revenue (EUR)*	~1.0–1.1bn	~1.0–1.1bn.	~1.0–1.1bn.	1.08bn
Operational EBITDA (EUR)	~90–110m	Lower end of ~90–110m	~70m	70.2m
NKT Photonics				
Revenue (EUR)	~65-70m	~65-70m	~65-70m	67.7m
EBITDA	~10m	~10m	~10m	9.0m

Std. metal prices

^{**} The adjusted financial outlook for NKT was communicated in Company Announcement No. 17 of 16 November 2018 and for NKT Photonics in the Annual Report 2017.

Capital structure

NW7

- end 2018



Net interest-bearing debt, EURm



Net interest-bearing debt x operational EBITDA



Financial results for 2018







Satisfactory level of order awards in second half of 2018



- five large orders added more than EUR 800m to the high-voltage order backlog

		Highlights	Value	Cable type
Offshore wind	Hornsea 2 Orsted	 Award of delivery of export cable system Production started up in Q3 2018 	EUR >145m	• ~190 km, 220 kV AC ¹ offshore export cable
	Moray East	 Award of delivery and installation of export cable system Production to start in 2019 and installation to commence in 2020 	EUR ~150m	 ~175 km, 220 kV AC offshore export cable
	Triton Knoll	 Award of delivery of array and export cable system Cables to be delivered in Q4 2019 and Q2 2020, respectively 	EUR ~115m	 ~100 km, 220 kV AC offshore export cable ~144 km, 66 kV AC array cables
	Ostwind 2 50hertz	 The largest offshore export cable order ever to NKT Production start beginning of 2020 and fully commissioned at end-2022 	EUR ~300m	 ~270 km , 220 kV AC offshore export cables ~8 km, 220 kV AC onshore cable
Oil & Gas	Johan Sverdrup 2 equinor	 Award of turnkey HVDC power cable solution Expected production start-up is end-2019 	EUR ~110m	• 2 x ~200 km, 80 kV DC ² offshore cable

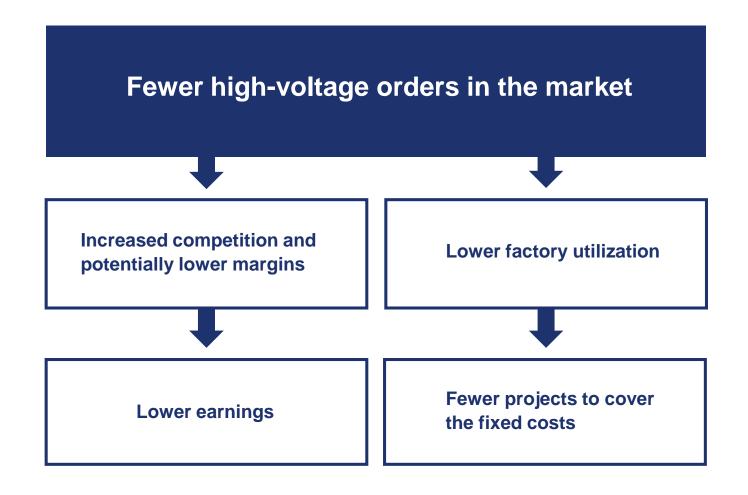
¹ Alternating current

² Direct current

High-voltage orders have high impact on the business



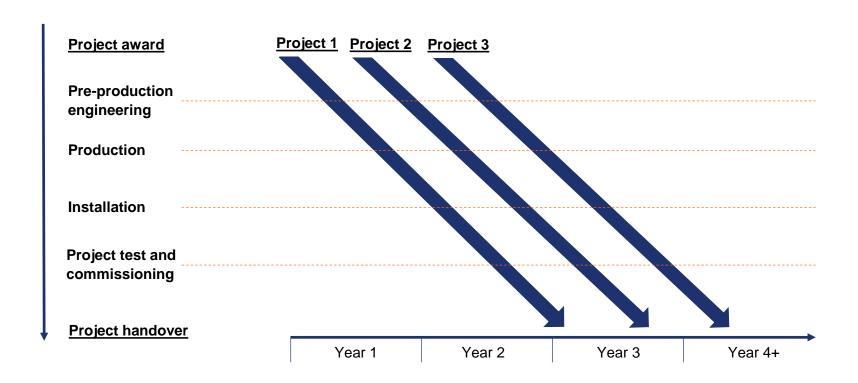
- low market activity affects earnings





Low market activity is prolonged by project lead time

Example of high-voltage project lead time (illustrative)







EXCELLENCE 2020



- continued execution of strategic initiatives

Develop and grow



AC¹/DC² high-voltage, offshore



DC² high-voltage, onshore



Accessories



Service & Installation

Focus on profitable growth



Building wires and low-voltage



Turnaround



AC¹ high-voltage, onshore

¹ Alternating current



2019 will be challenging



Low capacity utilization will impact earnings in 2019

The cable business has three main priorities in 2019:

- Add more projects to the high-voltage order backlog
- Increase profitability in low- and medium-voltage by focusing on fewer, important initiatives
- Reduce cost without compromising future growth





Development in NKT Photonics







Financial results for 2018 – earnings milestone






Growth across all business areas



Imaging & Metrology



Sensing & Energy



Material Processing



Strategic focus on commercialization



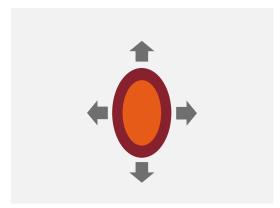
Move up in value chain

Expand from supply of components to complete optical systems



Focus on organic growth

Actively pursue growth opportunities within core areas organically and through partnerships



LEAN Operations

Scalable manufacturing and commercial excellence



Fast introduction of new products

Continued introduction of new products and technologies to meet customers' needs





Bestyrelsen

The work of the Board of Directors



No. of meetings

Committee	Members	Meetings in 2018
Chairmanship	Jens Due Olsen (Chair), René Svendsen-Tune	-
Audit	Jutta af Rosenborg (Chair), Jens Maaløe	7
Remuneration	Jutta af Rosenborg (Chair), Jens Maaløe	7
Nomination	Lars S. Sørensen (Chair), Jens Due Olsen	6
NKT Photonics	Jens Maaløe (Chair), Jens Due Olsen	7
Board meetings*	All	8

Re-election of AGM-elected Board members





Jens Due Olsen*



René Svendsen-Tune



Jens Maaløe*



Jutta af Rosenborg



Lars Sandahl Sørensen



Andreas Nauen

Remuneration* to the Board of Directors 2019



Amounts in DKK 1,000

Chairman (3x base amount of 300)	900
Deputy Chairman (2x base amount of 300)	600
Other members (base amount of 300 per member)	2,100
Audit Committee (Chairman 200 and member 100)	300
Remuneration Committee (Chairman 100 and member 50)	150
Nomination Committee (Chairman 100 and member 50)	150
Working Committee NKT Photonics (Chairman 150 and member 75)	225
Total remuneration	4,425

^{*}To the extent that the Chairman takes part in committee work, he does not receive remuneration for this work. Therefore total remuneration for 2019 amounts to DKK 4.3m.



Financial outlook for NKT







Medium-term targets



Financial outlook for NKT Photonics



